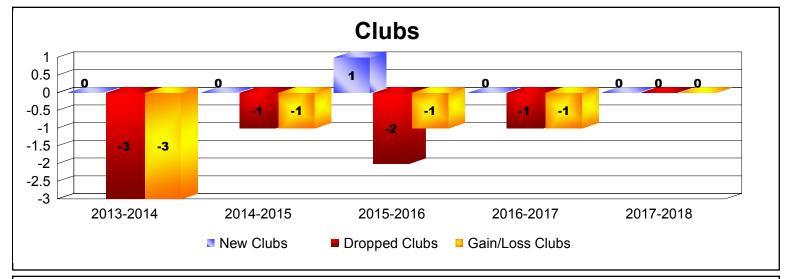
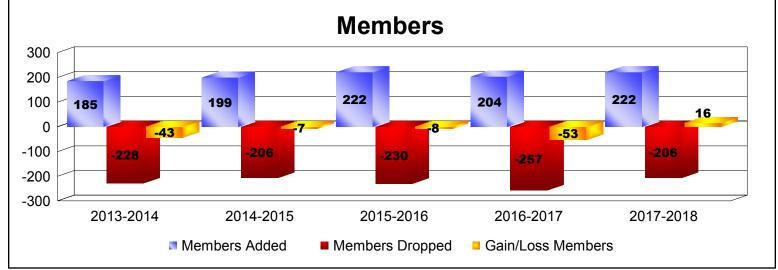
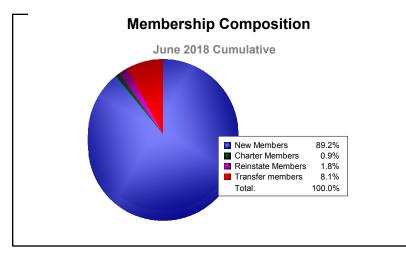
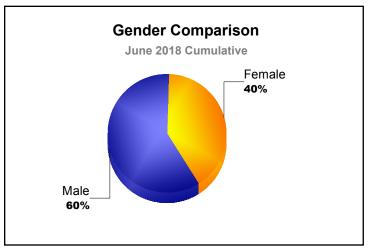
District 201Q4 As of June 2018 Cumulative

Year	New Clubs	Dropped Clubs	Gain/ Loss Clubs	New Members	Charter Members	Reinstate Members	Transfer Members	Total Member Added	Total Members Dropped	Gain/ Loss Members
2013-2014	0	-3	-3	146	0	14	25	185	-228	-43
2014-2015	0	-1	-1	177	2	7	13	199	-206	-7
2015-2016	1	-2	-1	164	30	7	21	222	-230	-8
2016-2017	0	-1	-1	158	19	6	21	204	-257	-53
2017-2018	0	0	0	198	2	4	18	222	-206	16
Average	0	-1	-1	169	11	8	20	206	-225	-19









MBR0065 Page 1 of 1 8/27/2018 9:22:54AM